
Hoelscher Weatherstrip Manufacturing Co.

Glass, Sidelite, Transom and Iron Grille Drawings 2017 Reference and Information Guide



INDEX

Leaded Glass Design Series	Page	Catalog Page
Ashton	4	12,15,35
Augusta	5	20,22
Austin	6	21,24,40
Avalon, Preston, Royal	7	26
Blanco	8	18,27,38,40,66
Bowie	9	68,75,88,89
Brazos	10	15,66
Briscoe	11	19
Carlsbad	12	25
Cheyenne	13	21
Columbia	14	11,33,34
Comal, Concord	15	17,23
Crockett	16	13,16,17,21,36,37,65
Cornell	17	10,13
Dartmouth	18	10,13,17,33,36,57,91
Delta	19	12,16,36,37
Fluer d' Lis	20	15
Hamilton	21	12
Hartford	22	21
Harvard	23	2,57
Imperial	24	25
Jackson	25	20,22
Juneau	26	20,22
Kerrville	27	68,75,76,88,89
La Salle	28	13,15,34,35,58,67,74
Lone Star	29	17
Madison	30	14
Mason	31	68,75,76,88,89
Medina	32	12,38,67
Maverick	33	11
Payton	34	24,38
Pecos	35	14,16,18,33
Pinehurst	36	11,57,91
Princeton	37	10,11,36
Sabine	38	19

INDEX


Leaded Glass Design Series	Page	Catalog Page
San Jacinto	39	14,34,35,58,74
San Saba	40	19
Trinity	41	14,16,17,23,25,37,66
Wichita	42	19

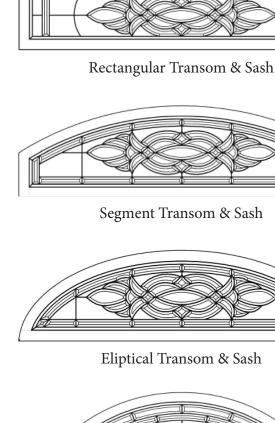
Iron Grille Design Series	Page	Catalog Page
Avignon	43	42,47,49,52,72,78
Balfour	44	42,47,49,52,72,79
Barcelona	45	42,46,49,52,59,71,79
Berkley	46	43,45,50,53,70,78
Cordoba	47	44,46,48,51,54,71,77
Hammond	48	44,45,50,54,70,78
Saltillo	49	
Santiago	50	43,46,48,51,53,71,77
Sienna	51	43,47,48,51,54,72,77
Southampton	52	
Whitney	53	44,45,48,50,53,70,79
Rough Opening Schedule	54	7
Product Warranty	56	106

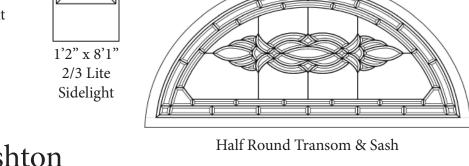
`

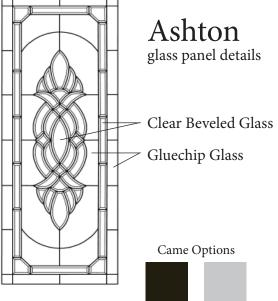
^{© 2016} Hoelscher Weatherstrip Mfg. Co., Inc. All rights reserved. Reproduction of this publication without the written permision of Hoelscher Weatherstrip Manufacturing Co.,Inc. is prohibited.

Ashton Sidelites and Transoms









Patina

Zinc

Sidelites are available from stock in two widths:

14" Width with raised moulding

12" Width without raised moulding

Transoms are available from stock in several widths, measured from outside jamb to outside jamb:

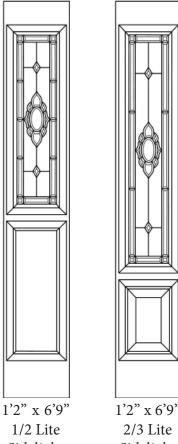
68-3/4" x 15-3/4" Rectangular 1'2"+ 3'0"+ 1'2" 64-3/4" x 19-3/8" Segment 1'0"+ 3'0"+ 1'0" 68-3/4" x 20-1/2" Segment 1'2"+ 3'0"+ 1'2" 64-3/4" x 17-1/4" Eliptical 1'0"+ 3'0"+ 1'0"

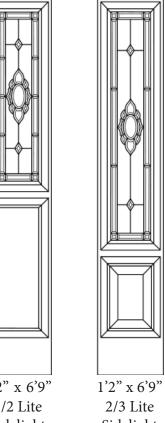
68-3/4" x 19-1/4" Eliptical 1'2"+ 3'0"+ 1'2"

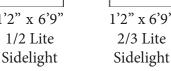
64-3/4" x 31-1/2" Half Round 1'0"+ 3'0"+ 1'0"

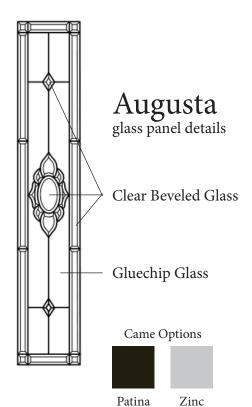
68-3/4" x 33-1/2" Half Round 1'2"+ 3'0"+ 1'2"

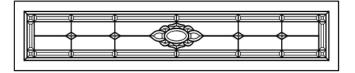
Augusta Sidelites and Transoms



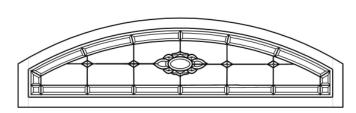




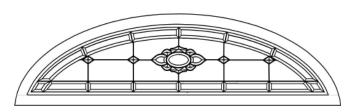




Rectangular Transom & Sash



Segment Transom & Sash



Eliptical Transom & Sash

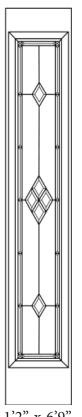
Sidelites are available from stock in two widths:

14" Width with raised moulding

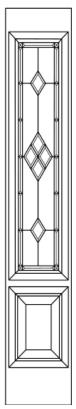
12" Width without raised moulding Transoms are available from stock in several widths, measured from outside jamb to outside jamb:

> 68-3/4" x 15-3/4" Rectangular 1'2"+ 3'0"+ 1'2" 64-3/4" x 19-3/8" Segment 1'0"+ 3'0"+ 1'0" 68-3/4" x 20-1/2" Segment 1'2"+ 3'0"+ 1'2" 64-3/4" x 17-1/4" Eliptical 1'0"+ 3'0"+ 1'0" 68-3/4" x 19-1/4" Eliptical 1'2"+ 3'0"+ 1'2"

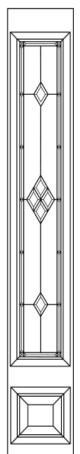
Austin Sidelites and Transoms



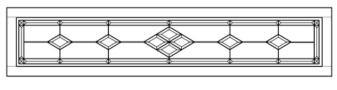
1'2" x 6'9" Full Lite Sidelight



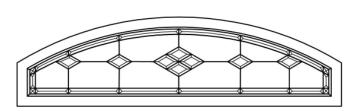
1'2" x 6'9" 2/3 Lite Sidelight



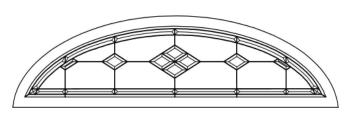
1'2" x 8'1" 3/4 Lite Sidelight



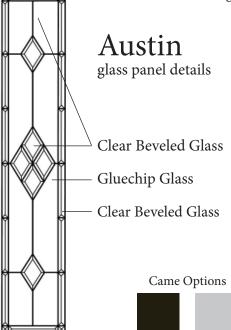
Rectangular Transom & Sash



Segment Transom & Sash



Eliptical Transom & Sash



Patina

Zinc

Sidelites are available from stock in two widths:

14" Width with raised moulding

12" Width without raised moulding

Transoms are available from stock in several widths, measured from outside jamb to outside jamb:

68-3/4" x 15-3/4" Rectangular 1'2"+ 3'0"+ 1'2"

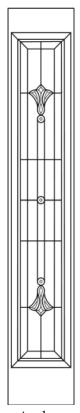
64-3/4" x 19-3/8" Segment 1'0"+ 3'0"+ 1'0"

68-3/4" x 20-1/2" Segment 1'2"+ 3'0"+ 1'2"

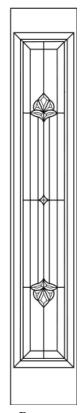
64-3/4" x 17-1/4" Eliptical 1'0"+ 3'0"+ 1'0"

68-3/4" x 19-1/4" Eliptical 1'2"+ 3'0"+ 1'2"

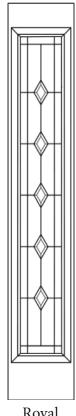
Avalon, Preston and Royal Fan Lite Sidelites and Transoms



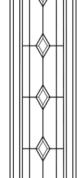
Avalon 1'2" x 6'9" Full Lite Sidelight



Preston 1'2" x 6'9" Full Lite Sidelight



Royal 1'2" x 6'9" Full Lite Sidelight



Sidelites are available from stock in two widths:

14" Width with raised moulding

12" Width without raised moulding

Transoms are available from stock in several widths, measured from outside jamb to outside jamb:

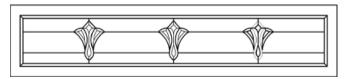
68-3/4" x 15-3/4" Rectangular 1'2"+ 3'0"+ 1'2"

Other sizes and configurations available as a special order. See your salesperson for more information.

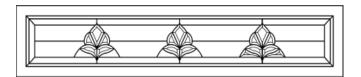


Patina Zinc

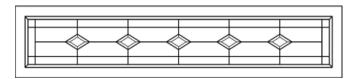
For clarity, the three fan lite panels are shown at 1.5 x magnification.



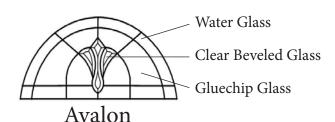
Avalon Rectangular Transom & Sash

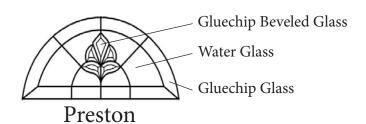


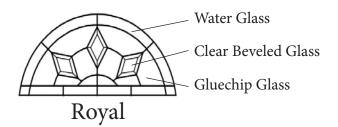
Preston Rectangular Transom & Sash



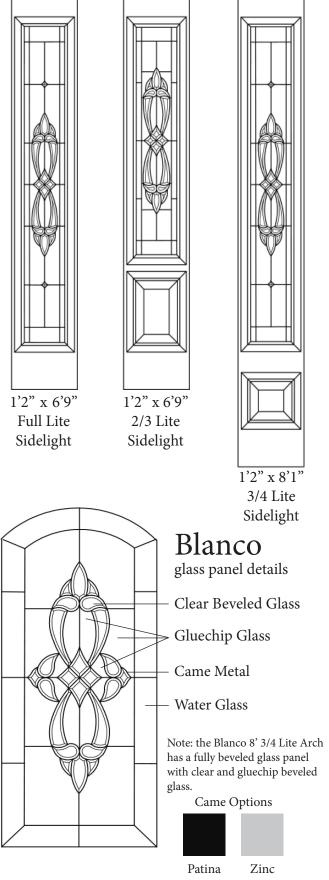
Royal Rectangular Transom & Sash

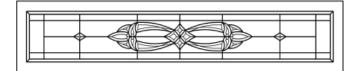




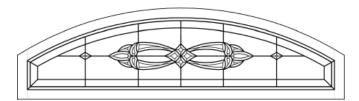


Blanco Sidelites and Transoms

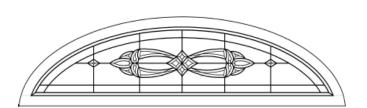




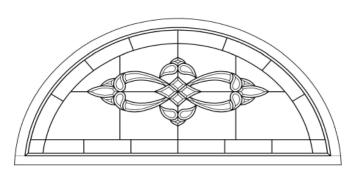
Rectangular Transom & Sash



Segment Transom & Sash



Eliptical Transom & Sash



Half Round Transom & Sash

Sidelites are available from stock in two widths:


14" Width with raised moulding

12" Width without raised moulding

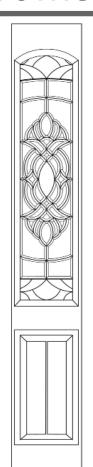
Transoms are available from stock in several widths, measured from outside jamb to outside jamb:

68-3/4" x 15-3/4" Rectangular 1'2"+ 3'0"+ 1'2" 64-3/4" x 19-3/8" Segment 1'0"+ 3'0"+ 1'0" 68-3/4" x 20-1/2" Segment 1'2"+ 3'0"+ 1'2" 64-3/4" x 17-1/4" Eliptical 1'0"+ 3'0"+ 1'0" 68-3/4" x 19-1/4" Eliptical 1'2"+ 3'0"+ 1'2" 64-3/4" x 31-1/2" Half Round 1'0"+ 3'0"+ 1'0" 68-3/4" x 33-1/2" Half Round 1'2"+ 3'0"+ 1'2"


Bowie Sidelites and Transoms




1'2" x 6'9" 1/2 Lite Sidelight



1'2" x 8'1" Arch1/2 Lite Sidelight



1'2" x 8'1" 1/2 Lite Sidelight



Bowie glass panel details

Gluechip Beveled Glass

Clear Beveled Glass

Came Metal

Clear Glass

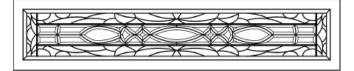
Came Options






Patina Z

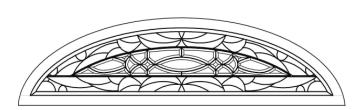
Zinc



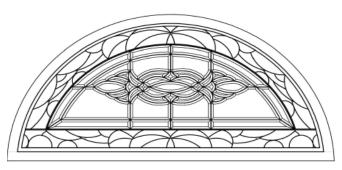
Rectangular Transom & Sash



Segment Transom & Sash



Eliptical Transom & Sash



Half Round Transom & Sash

Sidelites are available from stock in two widths:

14" Width with raised moulding

12" Width without raised moulding

Transoms are available from stock in several widths, measured from outside jamb to outside jamb:

68-3/4" x 15-3/4" Rectangular 1'2"+ 3'0"+ 1'2"

64-3/4" x 19-3/8" Segment 1'0"+ 3'0"+ 1'0"

68-3/4" x 20-1/2" Segment 1'2"+ 3'0"+ 1'2"

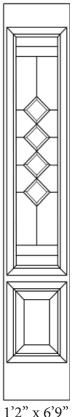
64-3/4" x 17-1/4" Eliptical 1'0"+ 3'0"+ 1'0"

68-3/4" x 19-1/4" Eliptical 1'2"+ 3'0"+ 1'2"

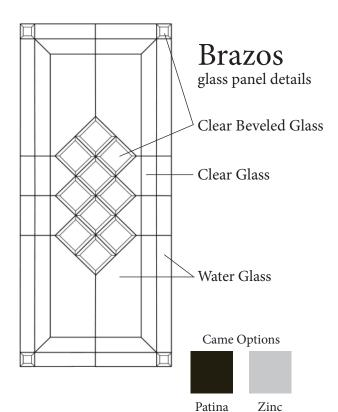
64-3/4" x 31-1/2" Half Round 1'0"+ 3'0"+ 1'0"

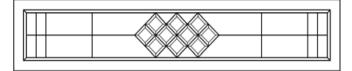
68-3/4" x 33-1/2" Half Round 1'2"+ 3'0"+ 1'2"

Brazos Sidelites and Transoms

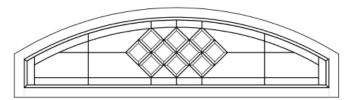


1'2" x 6'9" 2/3 Lite Sidelight

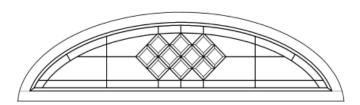




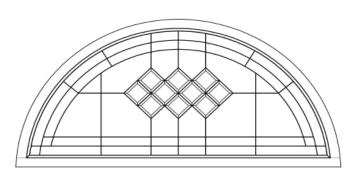
Rectangular Transom & Sash



Segment Transom & Sash



Eliptical Transom & Sash



Half Round Transom & Sash

Sidelites are available from stock in two widths:

14" Width with raised moulding

12" Width without raised moulding

Transoms are available from stock in several widths, measured from outside jamb to outside jamb:

68-3/4" x 15-3/4" Rectangular 1'2"+ 3'0"+ 1'2"

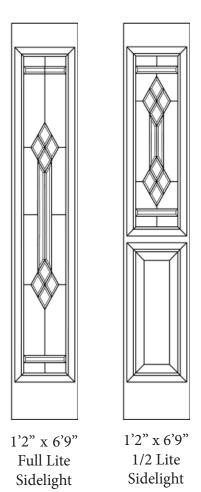
64-3/4" x 19-3/8" Segment 1'0"+ 3'0"+ 1'0"

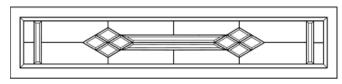
68-3/4" x 20-1/2" Segment 1'2"+ 3'0"+ 1'2"

64-3/4" x 17-1/4" Eliptical 1'0"+ 3'0"+ 1'0"

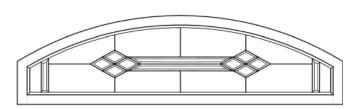
68-3/4" x 19-1/4" Eliptical 1'2"+ 3'0"+ 1'2"

Briscoe Sidelites and Transoms

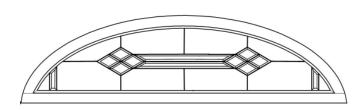




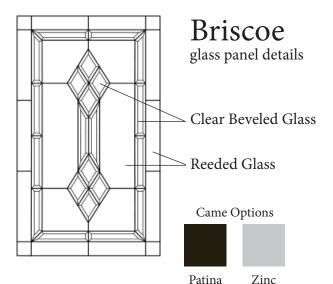
Rectangular Transom & Sash



Segment Transom & Sash



Eliptical Transom & Sash



Sidelites are available from stock in two widths:

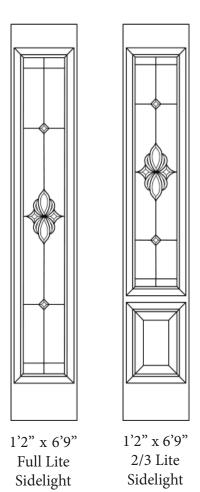
14" Width with raised moulding

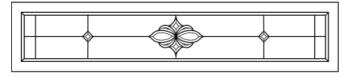
12" Width without raised moulding

Transoms are available from stock in several widths, measured from outside jamb to outside jamb:

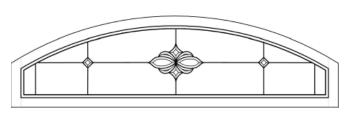
68-3/4" x 15-3/4" Rectangular 1'2"+ 3'0"+ 1'2" 64-3/4" x 19-3/8" Segment 1'0"+ 3'0"+ 1'0" 68-3/4" x 20-1/2" Segment 1'2"+ 3'0"+ 1'2" 64-3/4" x 17-1/4" Eliptical 1'0"+ 3'0"+ 1'0" 68-3/4" x 19-1/4" Eliptical 1'2"+ 3'0"+ 1'2"

12 Carlsbad/Dover Sidelites and Transoms

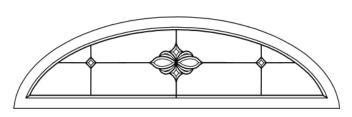




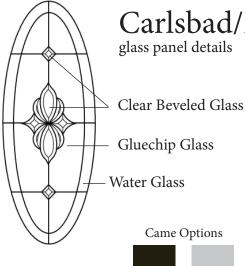
Rectangular Transom & Sash



Segment Transom & Sash



Eliptical Transom & Sash



Carlsbad/Dover



Patina Zinc

Sidelites are available from stock in two widths:

14" Width with raised moulding

12" Width without raised moulding

Transoms are available from stock in several widths, measured from outside jamb to outside jamb:

68-3/4" x 15-3/4" Rectangular 1'2"+ 3'0"+ 1'2"

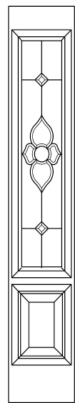
64-3/4" x 19-3/8" Segment 1'0"+ 3'0"+ 1'0"

68-3/4" x 20-1/2" Segment 1'2"+ 3'0"+ 1'2"

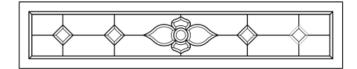
64-3/4" x 17-1/4" Eliptical 1'0"+ 3'0"+ 1'0"

68-3/4" x 19-1/4" Eliptical 1'2"+ 3'0"+ 1'2"

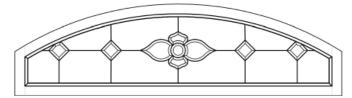
Cheyenne Sidelites and Transoms



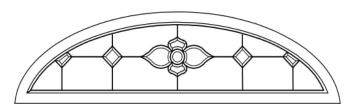
1'2" x 6'9" 2/3 Lite Sidelight



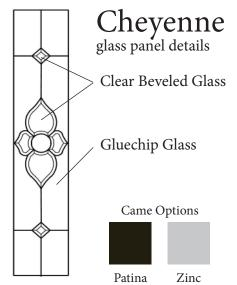
Rectangular Transom & Sash



Segment Transom & Sash



Eliptical Transom & Sash



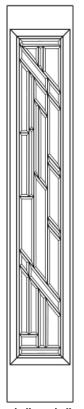
Sidelites are available from stock in two widths:

14" Width with raised moulding

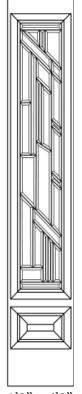
12" Width without raised moulding Transoms are available from stock in several widths, measured from outside jamb to outside jamb:

68-3/4" x 15-3/4" Rectangular 1'2"+ 3'0"+ 1'2"
64-3/4" x 19-3/8" Segment 1'0"+ 3'0"+ 1'0"
68-3/4" x 20-1/2" Segment 1'2"+ 3'0"+ 1'2"
64-3/4" x 17-1/4" Eliptical 1'0"+ 3'0"+ 1'0"
68-3/4" x 19-1/4" Eliptical 1'2"+ 3'0"+ 1'2"

Columbia Sidelites and Transoms



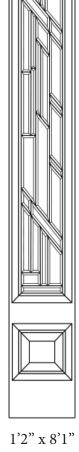
1'2" x 6'9" Full Lite Sidelight



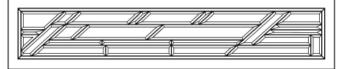
1'2" x 6'9" 3/4 Lite Sidelight



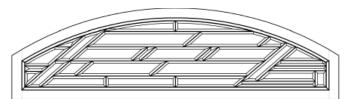
1'2" x 8'1" 2/3 Lite Sidelight



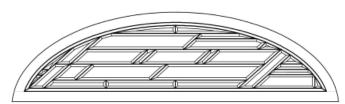
3/4 Lite Sidelight



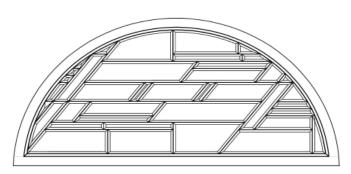
Rectangular Transom & Sash



Segment Transom & Sash



Eliptical Transom & Sash



Half Round Transom & Sash



glass panel details

Clear Beveled Glass

GlueChip Beveled Glass

Came Metal

Came Options



Patina

Zinc

Sidelites are available from stock in two widths:

14" Width with raised moulding

12" Width without raised moulding

Transoms are available from stock in several widths, measured from outside jamb to outside jamb:

68-3/4" x 15-3/4" Rectangular 1'2"+ 3'0"+ 1'2"

64-3/4" x 19-3/8" Segment 1'0"+ 3'0"+ 1'0"

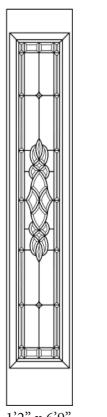
68-3/4" x 20-1/2" Segment 1'2"+ 3'0"+ 1'2"

64-3/4" x 17-1/4" Eliptical 1'0"+ 3'0"+ 1'0"

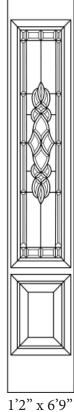
68-3/4" x 19-1/4" Eliptical 1'2"+ 3'0"+ 1'2"

64-3/4" x 31-1/2" Half Round 1'0"+ 3'0"+ 1'0"

68-3/4" x 33-1/2" Half Round 1'2"+ 3'0"+ 1'2"







2/3 Lite Sidelight



glass panel details



Clear Beveled Glass

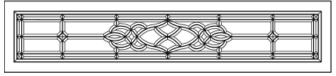
Came Metal

Came Options

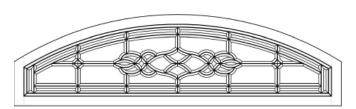


Patina

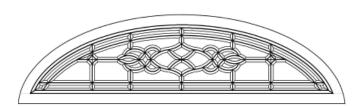
Zinc




Rectangular Transom & Sash



Segment Transom & Sash



Eliptical Transom & Sash



Half Round Transom & Sash

Sidelites are available from stock in two widths:

14" Width with raised moulding

12" Width without raised moulding

Transoms are available from stock in several widths, measured from outside jamb to outside jamb:

68-3/4" x 15-3/4" Rectangular 1'2"+ 3'0"+ 1'2"

64-3/4" x 19-3/8" Segment 1'0"+ 3'0"+ 1'0"

68-3/4" x 20-1/2" Segment 1'2"+ 3'0"+ 1'2"


64-3/4" x 17-1/4" Eliptical 1'0"+ 3'0"+ 1'0"

68-3/4" x 19-1/4" Eliptical 1'2"+ 3'0"+ 1'2"

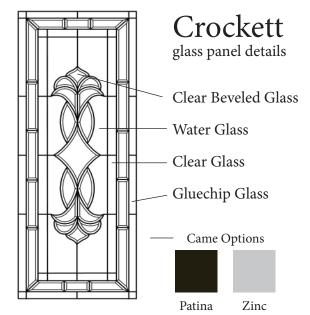
64-3/4" x 31-1/2" Half Round 1'0"+ 3'0"+ 1'0"

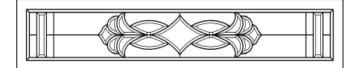
68-3/4" x 33-1/2" Half Round 1'2"+ 3'0"+ 1'2"

Crockett Sidelites and Transoms

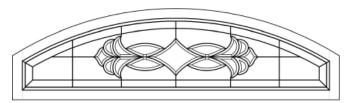


1'2" x 8'1' 2/3 Lite Sidelight

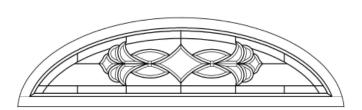




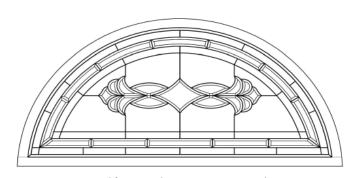
Rectangular Transom & Sash



Segment Transom & Sash



Eliptical Transom & Sash



Half Round Transom & Sash

Sidelites are available from stock in two widths:

14" Width with raised moulding

12" Width without raised moulding

Transoms are available from stock in several widths, measured from outside jamb to outside jamb:

68-3/4" x 15-3/4" Rectangular 1'2"+ 3'0"+ 1'2" 64-3/4" x 19-3/8" Segment 1'0"+ 3'0"+ 1'0"

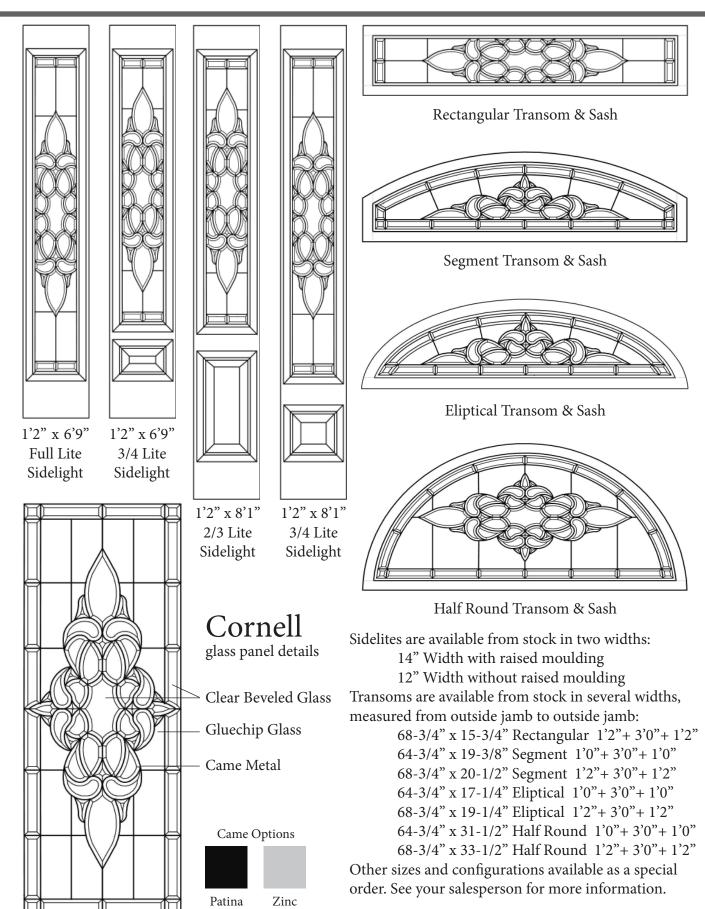
68-3/4" x 20-1/2" Segment 1'2"+ 3'0"+ 1'2"

64-3/4" x 17-1/4" Eliptical 1'0"+ 3'0"+ 1'0"

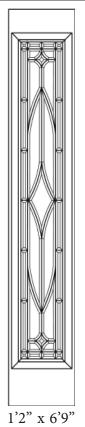
68-3/4" x 19-1/4" Eliptical 1'2"+ 3'0"+ 1'2" 64-3/4" x 31-1/2" Half Round 1'0"+ 3'0"+ 1'0"

68-3/4" x 33-1/2" Half Round 1'2"+ 3'0"+ 1'2"

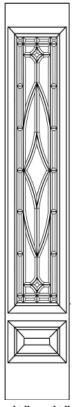
Cornell Sidelites and Transoms



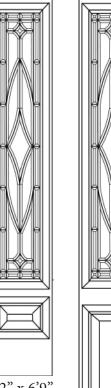
Dartmouth Sidelites and Transoms



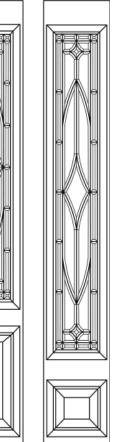
Full Lite Sidelight



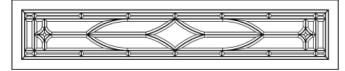
1'2" x 6'9" 3/4 Lite Sidelight



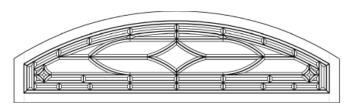
1'2" x 8'1" 2/3 Lite



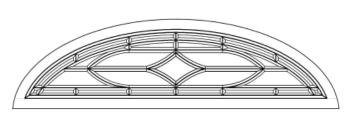
1'2" x 8'1" 3/4 Lite Sidelight Sidelight



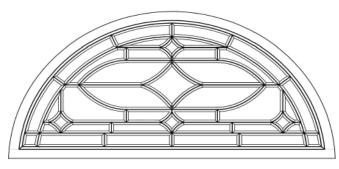
Rectangular Transom & Sash



Segment Transom & Sash



Eliptical Transom & Sash



Half Round Transom & Sash

Dartmouth

glass panel details

Clear Beveled Glass

Came Metal

Gluechip Beveled Glass

Came Options



Patina Zinc Sidelites are available from stock in two widths:

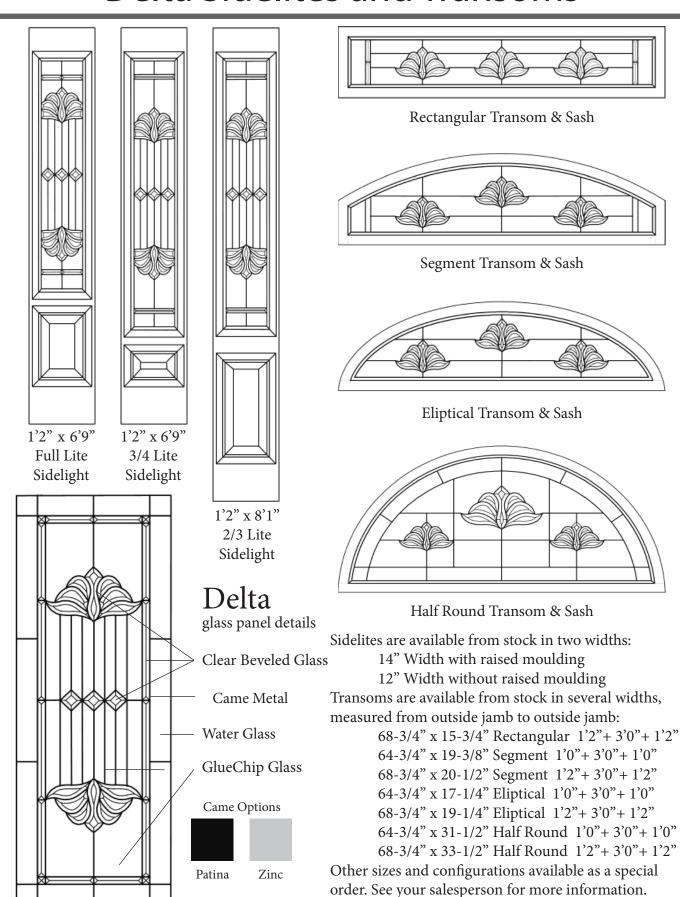
14" Width with raised moulding

12" Width without raised moulding

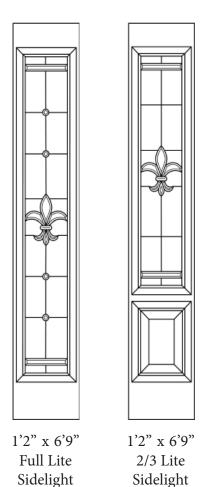
Transoms are available from stock in several widths, measured from outside jamb to outside jamb:

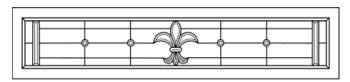
68-3/4" x 15-3/4" Rectangular 1'2"+ 3'0"+ 1'2" 64-3/4" x 19-3/8" Segment 1'0"+ 3'0"+ 1'0" 68-3/4" x 20-1/2" Segment 1'2"+ 3'0"+ 1'2" 64-3/4" x 17-1/4" Eliptical 1'0"+ 3'0"+ 1'0" 68-3/4" x 19-1/4" Eliptical 1'2"+ 3'0"+ 1'2" 64-3/4" x 31-1/2" Half Round 1'0"+ 3'0"+ 1'0" 68-3/4" x 33-1/2" Half Round 1'2"+ 3'0"+ 1'2"

Delta Sidelites and Transoms



Fluer d'Lis Sidelites and Transoms

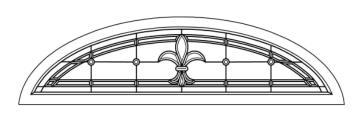




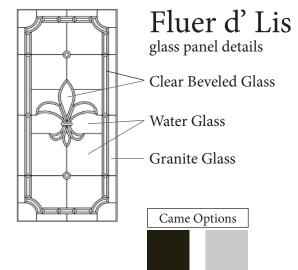
Rectangular Transom & Sash



Segment Transom & Sash



Eliptical Transom & Sash



Patina

Zinc

order. See your salesperson for more information.

Sidelites are available from stock in two widths:

14" Width with raised moulding

12" Width without raised moulding Transoms are available from stock in several widths,

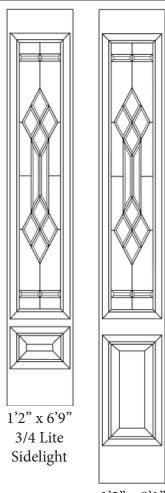
measured from outside jamb to outside jamb:

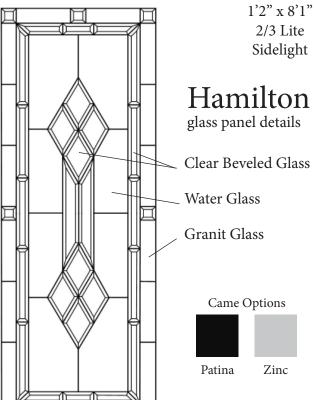
68-3/4" x 15-3/4" Rectangular 1'2"+ 3'0"+ 1'2" 64-3/4" x 19-3/8" Segment 1'0"+ 3'0"+ 1'0" 68-3/4" x 20-1/2" Segment 1'2"+ 3'0"+ 1'2" 64-3/4" x 17-1/4" Eliptical 1'0"+ 3'0"+ 1'0"

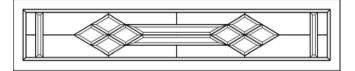
68-3/4" x 19-1/4" Eliptical 1'2"+ 3'0"+ 1'2"

Other sizes and configurations available as a special

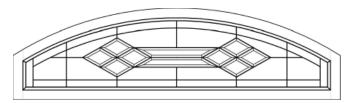
Hamilton Sidelites and Transoms



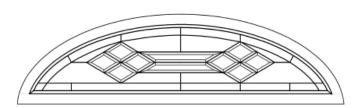




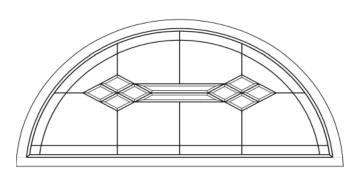
Rectangular Transom & Sash



Segment Transom & Sash



Eliptical Transom & Sash



Half Round Transom & Sash

Sidelites are available from stock in two widths:

14" Width with raised moulding

12" Width without raised moulding

Transoms are available from stock in several widths, measured from outside jamb to outside jamb:

68-3/4" x 15-3/4" Rectangular 1'2"+ 3'0"+ 1'2" 64-3/4" x 19-3/8" Segment 1'0"+ 3'0"+ 1'0" 68-3/4" x 20-1/2" Segment 1'2"+ 3'0"+ 1'2" 64-3/4" x 17-1/4" Eliptical 1'0"+ 3'0"+ 1'0"

68-3/4" x 19-1/4" Eliptical 1'2"+ 3'0"+ 1'2"

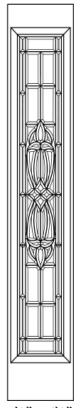
64-3/4" x 31-1/2" Half Round 1'0"+ 3'0"+ 1'0"

68-3/4" x 33-1/2" Half Round 1'2"+ 3'0"+ 1'2"

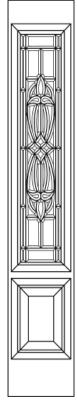
Other sizes and configurations available as a special order. See your salesperson for more information.

All images, designs and content of this catalog are the property of Hoelscher Weatherstrip Mfg., Inc. and cannot be reproduced without written consent.

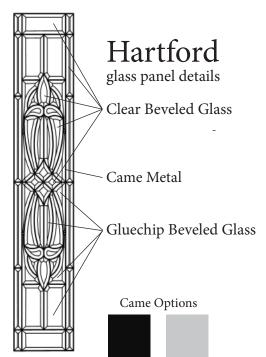
Hartford Sidelites and Transoms





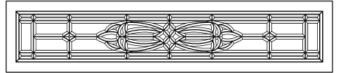


1'2" x 6'9" 2/3 Lite Sidelight

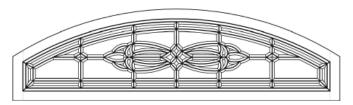


Patina

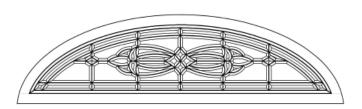
Zinc



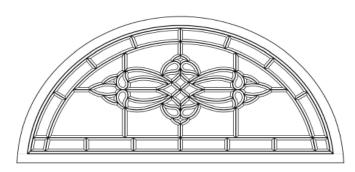
Rectangular Transom & Sash



Segment Transom & Sash



Eliptical Transom & Sash



Half Round Transom & Sash

Sidelites are available from stock in two widths:

14" Width with raised moulding

12" Width without raised moulding

Transoms are available from stock in several widths, measured from outside jamb to outside jamb:

68-3/4" x 15-3/4" Rectangular 1'2"+ 3'0"+ 1'2"

64-3/4" x 19-3/8" Segment 1'0"+ 3'0"+ 1'0"

68-3/4" x 20-1/2" Segment 1'2"+ 3'0"+ 1'2"

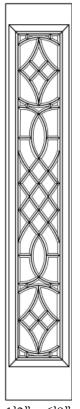
64-3/4" x 17-1/4" Eliptical 1'0"+ 3'0"+ 1'0"

68-3/4" x 19-1/4" Eliptical 1'2"+ 3'0"+ 1'2"


64-3/4" x 31-1/2" Half Round 1'0"+ 3'0"+ 1'0"

68-3/4" x 33-1/2" Half Round 1'2"+ 3'0"+ 1'2"

Harvard Sidelites and Transoms



1'2" x 6'9" Full Lite Sidelight

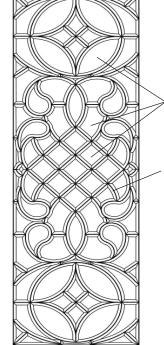


1'2" x 8'1"
3/4 Lite
Sidelight



All Clear Beveled Glass

Came Metal

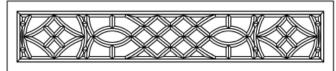


Came Options

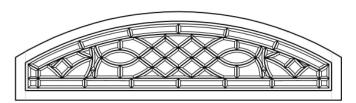




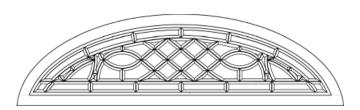
Patina Zinc



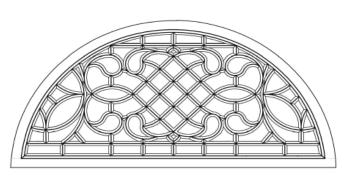
Rectangular Transom & Sash



Segment Transom & Sash



Eliptical Transom & Sash



Half Round Transom & Sash

Sidelites are available from stock in two widths:

14" Width with raised moulding

12" Width without raised moulding

Transoms are available from stock in several widths, measured from outside jamb to outside jamb:

68-3/4" x 15-3/4" Rectangular 1'2"+ 3'0"+ 1'2"

64-3/4" x 19-3/8" Segment 1'0"+ 3'0"+ 1'0"

68-3/4" x 20-1/2" Segment 1'2"+ 3'0"+ 1'2"

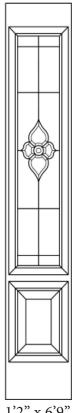
64-3/4" x 17-1/4" Eliptical 1'0"+ 3'0"+ 1'0"

68-3/4" x 19-1/4" Eliptical 1'2"+ 3'0"+ 1'2"

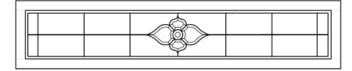
64-3/4" x 31-1/2" Half Round 1'0"+ 3'0"+ 1'0"

68-3/4" x 33-1/2" Half Round 1'2"+ 3'0"+ 1'2"

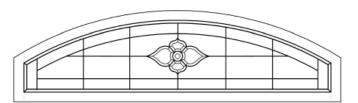
Imperial Sidelites and Transoms



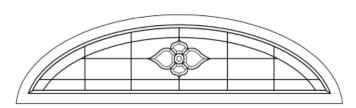
1'2" x 6'9" 2/3 Lite Sidelight



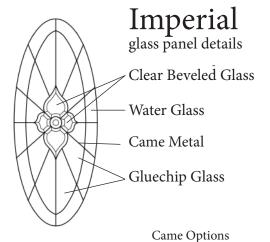
Rectangular Transom & Sash



Segment Transom & Sash



Eliptical Transom & Sash



Patina Zinc

Sidelites are available from stock in two widths:

14" Width with raised moulding

12" Width without raised moulding

Transoms are available from stock in several widths, measured from outside jamb to outside jamb:

68-3/4" x 15-3/4" Rectangular 1'2"+ 3'0"+ 1'2"

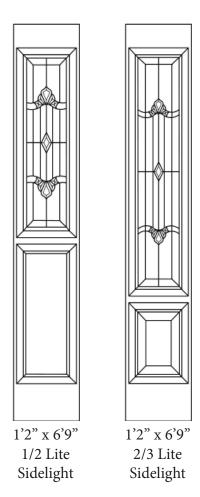
64-3/4" x 19-3/8" Segment 1'0"+ 3'0"+ 1'0"

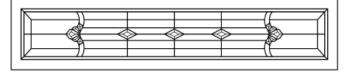
68-3/4" x 20-1/2" Segment 1'2"+ 3'0"+ 1'2"

64-3/4" x 17-1/4" Eliptical 1'0"+ 3'0"+ 1'0"

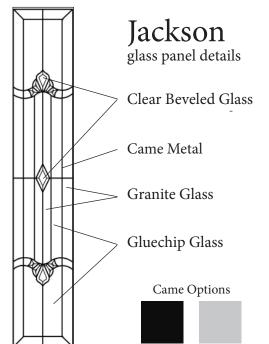
68-3/4" x 19-1/4" Eliptical 1'2"+ 3'0"+ 1'2"

Jackson Sidelites and Transoms





Rectangular Transom & Sash



Patina

Zinc

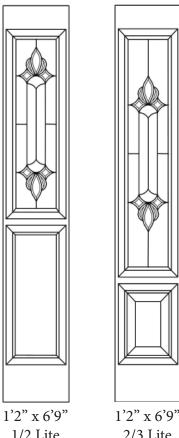
Sidelites are available from stock in two widths:

14" Width with raised moulding

12" Width without raised moulding Transoms are available from stock in several widths, measured from outside jamb to outside jamb:

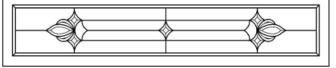
68-3/4" x 15-3/4" Rectangular 1'2"+ 3'0"+ 1'2"

Juneau Sidelites and Transoms

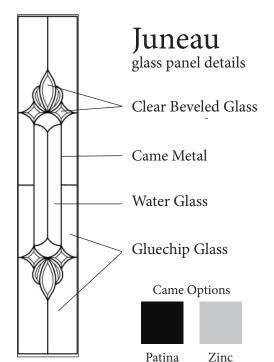




1'2" x 6'9" 2/3 Lite Sidelight

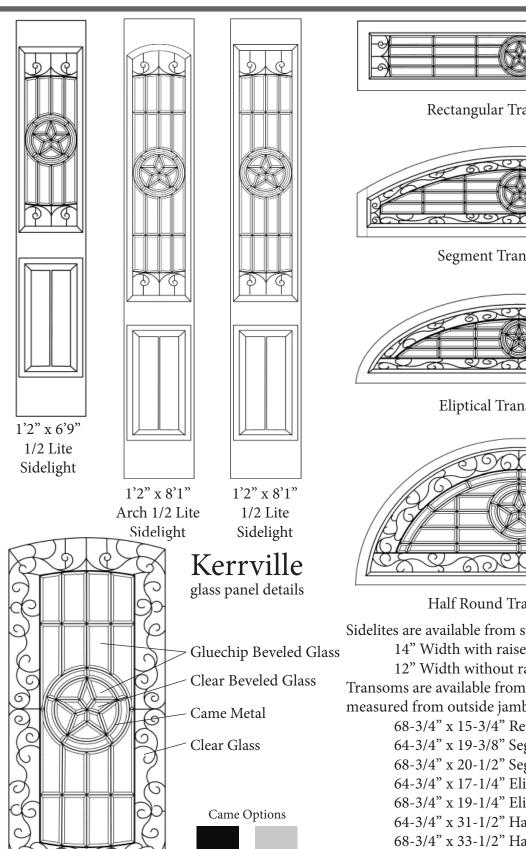


Rectangular Transom & Sash



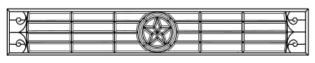
Sidelites are available from stock in two widths: 14" Width with raised moulding 12" Width without raised moulding Transoms are available from stock in several widths, measured from outside jamb to outside jamb: 68-3/4" x 15-3/4" Rectangular 1'2"+ 3'0"+ 1'2"

Kerrville Sidelites and Transoms




Patina

Zinc




Rectangular Transom & Sash



Segment Transom & Sash



Eliptical Transom & Sash



Half Round Transom & Sash

Sidelites are available from stock in two widths:

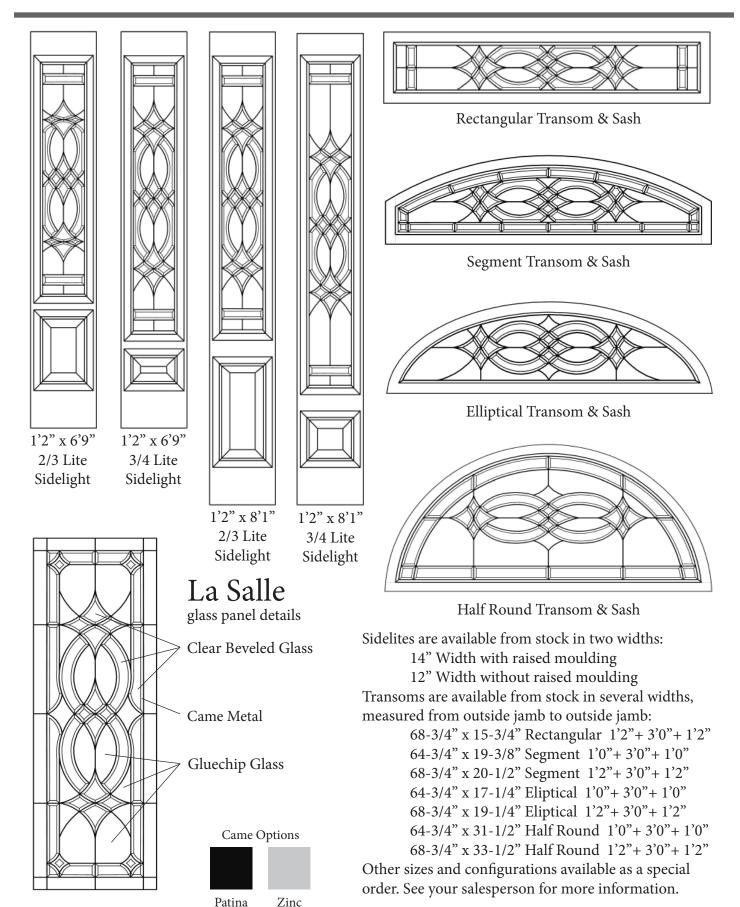
14" Width with raised moulding

12" Width without raised moulding Transoms are available from stock in several widths, measured from outside jamb to outside jamb:

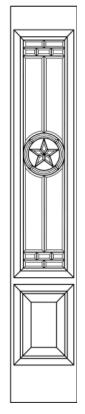
> 68-3/4" x 15-3/4" Rectangular 1'2"+ 3'0"+ 1'2" 64-3/4" x 19-3/8" Segment 1'0"+ 3'0"+ 1'0" 68-3/4" x 20-1/2" Segment 1'2"+ 3'0"+ 1'2" 64-3/4" x 17-1/4" Eliptical 1'0"+ 3'0"+ 1'0" 68-3/4" x 19-1/4" Eliptical 1'2"+ 3'0"+ 1'2" 64-3/4" x 31-1/2" Half Round 1'0"+ 3'0"+ 1'0"

> 68-3/4" x 33-1/2" Half Round 1'2"+ 3'0"+ 1'2"

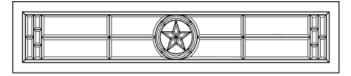
La Salle Sidelites and Transoms



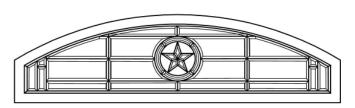
Lone Star Sidelites and Transoms



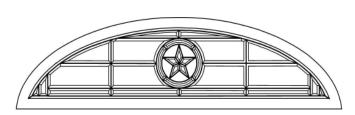
1'2" x 6'9" 2/3 Lite Sidelight



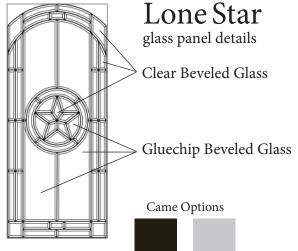
Rectangular Transom & Sash



Segment Transom & Sash



Elliptical Transom & Sash



Patina

Zinc

Sidelites are available from stock in two widths:

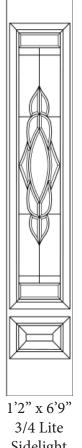
14" Width with raised moulding

12" Width without raised moulding

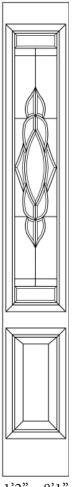
Transoms are available from stock in several widths, measured from outside jamb to outside jamb:

68-3/4" x 15-3/4" Rectangular 1'2"+ 3'0"+ 1'2" 64-3/4" x 19-3/8" Segment 1'0"+ 3'0"+ 1'0" 68-3/4" x 20-1/2" Segment 1'2"+ 3'0"+ 1'2" 64-3/4" x 17-1/4" Eliptical 1'0"+ 3'0"+ 1'0" 68-3/4" x 19-1/4" Eliptical 1'2"+ 3'0"+ 1'2"

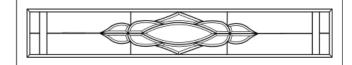
Madison Sidelites and Transoms



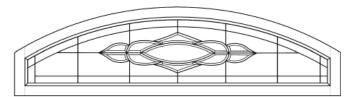
Sidelight



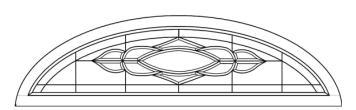
1'2" x 8'1" 2/3 Lite Sidelight



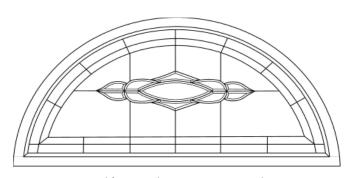
Rectangular Transom & Sash



Segment Transom & Sash



Eliptical Transom & Sash



Half Round Transom & Sash



glass panel details

Clear Beveled Glass

Baroque Glass

Gluechip Glass

Sidelites are available from stock in two widths:

14" Width with raised moulding

12" Width without raised moulding

Transoms are available from stock in several widths, measured from outside jamb to outside jamb:

68-3/4" x 15-3/4" Rectangular 1'2"+ 3'0"+ 1'2"

64-3/4" x 19-3/8" Segment 1'0"+ 3'0"+ 1'0"

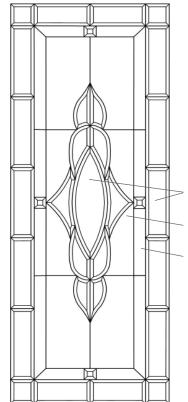
68-3/4" x 20-1/2" Segment 1'2"+ 3'0"+ 1'2"

64-3/4" x 17-1/4" Eliptical 1'0"+ 3'0"+ 1'0"

68-3/4" x 19-1/4" Eliptical 1'2"+ 3'0"+ 1'2"

64-3/4" x 31-1/2" Half Round 1'0"+ 3'0"+ 1'0"

68-3/4" x 33-1/2" Half Round 1'2"+ 3'0"+ 1'2"




Came Options



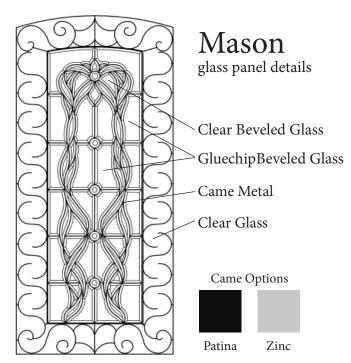
Patina Zinc

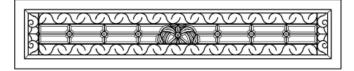
Mason Sidelites and Transoms











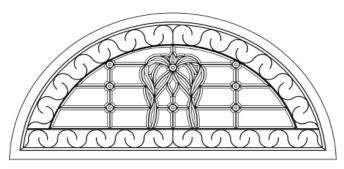
Rectangular Transom & Sash



Segment Transom & Sash



Eliptical Transom & Sash



Half Round Transom & Sash

Sidelites are available from stock in two widths:

14" Width with raised moulding


12" Width without raised moulding

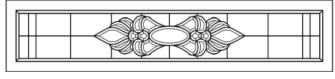
Transoms are available from stock in several widths, measured from outside jamb to outside jamb:

68-3/4" x 15-3/4" Rectangular 1'2"+ 3'0"+ 1'2"
64-3/4" x 19-3/8" Segment 1'0"+ 3'0"+ 1'0"
68-3/4" x 20-1/2" Segment 1'2"+ 3'0"+ 1'2"
64-3/4" x 17-1/4" Eliptical 1'0"+ 3'0"+ 1'0"
68-3/4" x 19-1/4" Eliptical 1'2"+ 3'0"+ 1'2"
64-3/4" x 31-1/2" Half Round 1'0"+ 3'0"+ 1'0"

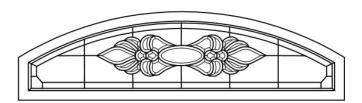
68-3/4" x 33-1/2" Half Round 1'2"+ 3'0"+ 1'2"

Medina Sidelites and Transoms

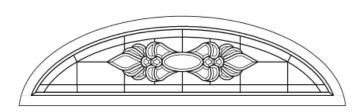




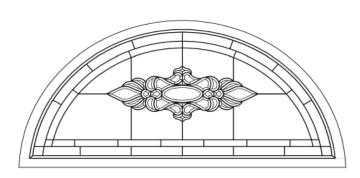
Rectangular Transom & Sash



Segment Transom & Sash



Eliptical Transom & Sash



Half Round Transom & Sash

Medina glass panel details

Sidelight

Sidelight

Clear Beveled Glass

Water Glass

Came Metal

Gluechip Glass

Note: the Medina Full Oval and 8' Deluxe Oval have fully beveled glass panels with clear and gluechip beveled glass.

Came Options





Patina

Zinc

Sidelites are available from stock in two widths:

14" Width with raised moulding

12" Width without raised moulding

Transoms are available from stock in several widths, measured from outside jamb to outside jamb:

68-3/4" x 15-3/4" Rectangular 1'2"+ 3'0"+ 1'2"

64-3/4" x 19-3/8" Segment 1'0"+ 3'0"+ 1'0"

68-3/4" x 20-1/2" Segment 1'2"+ 3'0"+ 1'2"

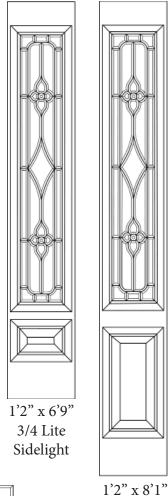
64-3/4" x 17-1/4" Eliptical 1'0"+ 3'0"+ 1'0"

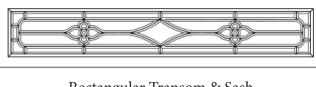
68-3/4" x 19-1/4" Eliptical 1'2"+ 3'0"+ 1'2"

64-3/4" x 31-1/2" Half Round 1'0"+ 3'0"+ 1'0"

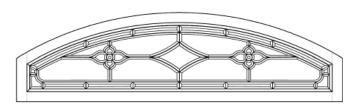
68-3/4" x 33-1/2" Half Round 1'2"+ 3'0"+ 1'2"

Maverick Sidelites and Transoms

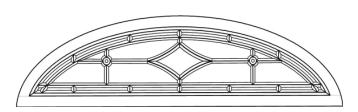




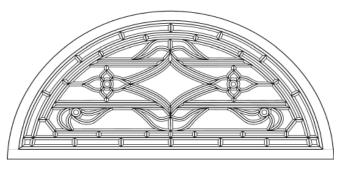
Rectangular Transom & Sash



Segment Transom & Sash



Eliptical Transom & Sash



Half Round Transom & Sash

Sidelight

Maverick

2/3 Lite

Clear Beveled Glass

glass panel details

GlueChip Beveled Glass

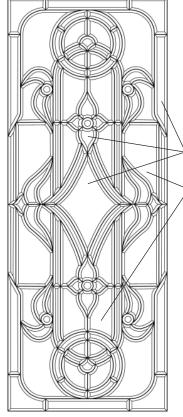
Sidelites are available from stock in two widths:

14" Width with raised moulding

12" Width without raised moulding Transoms are available from stock in several widths, measured from outside jamb to outside jamb:

68-3/4" x 15-3/4" Rectangular 1'2"+ 3'0"+ 1'2"
64-3/4" x 19-3/8" Segment 1'0"+ 3'0"+ 1'0"
68-3/4" x 20-1/2" Segment 1'2"+ 3'0"+ 1'2"
64-3/4" x 17-1/4" Eliptical 1'0"+ 3'0"+ 1'0"
68-3/4" x 19-1/4" Eliptical 1'2"+ 3'0"+ 1'2"
64-3/4" x 31-1/2" Half Round 1'0"+ 3'0"+ 1'0"
68-3/4" x 33-1/2" Half Round 1'2"+ 3'0"+ 1'2"

Other sizes and configurations available as a special order. See your salesperson for more information.



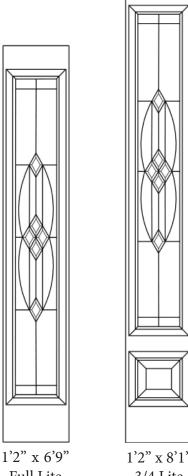
Came Options



Patina Zinc

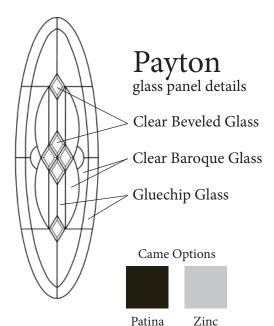
All images, designs and content of this catalog are the property of Hoelscher Weatherstrip Mfg., Inc. and cannot be reproduced without written consent.

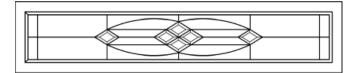
Payton Sidelites and Transoms



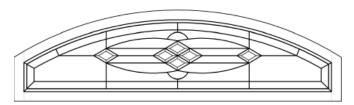
Full Lite Sidelight

1'2" x 8'1" 3/4 Lite Sidelight

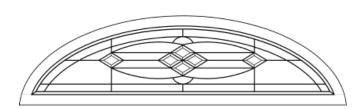




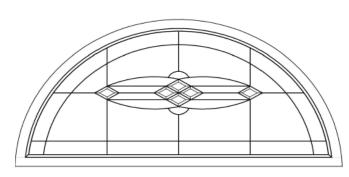
Rectangular Transom & Sash



Segment Transom & Sash



Eliptical Transom & Sash



Half Round Transom & Sash

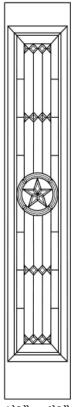
Sidelites are available from stock in two widths:

14" Width with raised moulding

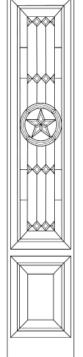
12" Width without raised moulding Transoms are available from stock in several widths, measured from outside jamb to outside jamb:

> 68-3/4" x 15-3/4" Rectangular 1'2"+ 3'0"+ 1'2" 64-3/4" x 19-3/8" Segment 1'0"+ 3'0"+ 1'0" 68-3/4" x 20-1/2" Segment 1'2"+ 3'0"+ 1'2" 64-3/4" x 17-1/4" Eliptical 1'0"+ 3'0"+ 1'0" 68-3/4" x 19-1/4" Eliptical 1'2"+ 3'0"+ 1'2" 64-3/4" x 31-1/2" Half Round 1'0"+ 3'0"+ 1'0" 68-3/4" x 33-1/2" Half Round 1'2"+ 3'0"+ 1'2"

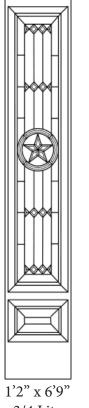
Pecos Sidelites and Transoms



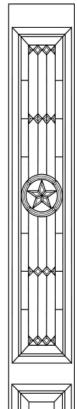
1'2" x 6'9" Full Lite Sidelight



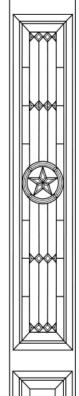
1'2" x 6'9" 2/3 Lite Sidelight



3/4 Lite



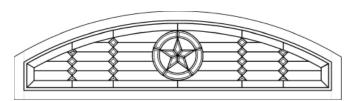
Sidelight



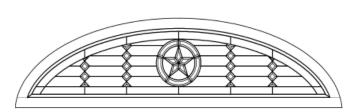
1'2" x 8'1" 3/4 Lite Sidelight



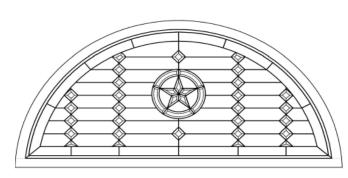
Rectangular Transom & Sash



Segment Transom & Sash



Eliptical Transom & Sash



Half Round Transom & Sash



glass panel details

GlueChip Glass

Clear Beveled Glass

Reeded Glass

Came Metal

Note: the Pecos 2/3 Lite has fully beveled glass panels with clear and gluechip beveled glass.

Came Options





Patina

Zinc

Sidelites are available from stock in two widths:

14" Width with raised moulding

12" Width without raised moulding

Transoms are available from stock in several widths, measured from outside jamb to outside jamb:

68-3/4" x 15-3/4" Rectangular 1'2"+ 3'0"+ 1'2"

64-3/4" x 19-3/8" Segment 1'0"+ 3'0"+ 1'0"

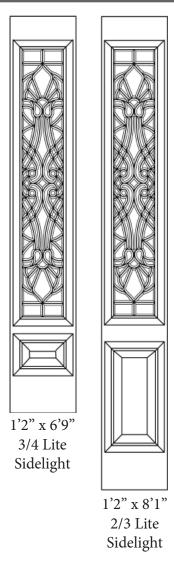
68-3/4" x 20-1/2" Segment 1'2"+ 3'0"+ 1'2"

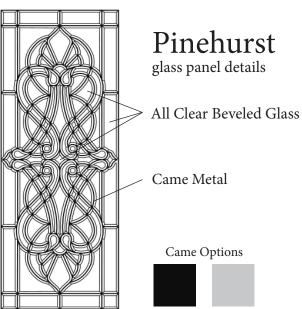
64-3/4" x 17-1/4" Eliptical 1'0"+ 3'0"+ 1'0"

68-3/4" x 19-1/4" Eliptical 1'2"+ 3'0"+ 1'2"

64-3/4" x 31-1/2" Half Round 1'0"+ 3'0"+ 1'0" 68-3/4" x 33-1/2" Half Round 1'2"+ 3'0"+ 1'2"

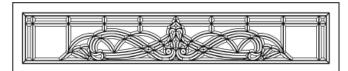
Pinehurst Sidelites and Transoms



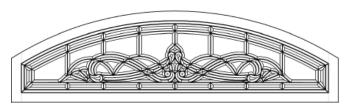


Patina

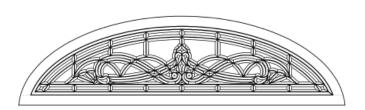
Zinc



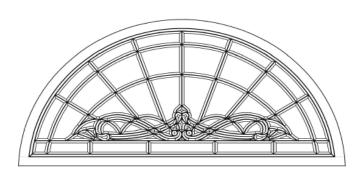
Rectangular Transom & Sash



Segment Transom & Sash



Eliptical Transom & Sash



Half Round Transom & Sash

Sidelites are available from stock in two widths:

14" Width with raised moulding

12" Width without raised moulding

Transoms are available from stock in several widths, measured from outside jamb to outside jamb:

68-3/4" x 15-3/4" Rectangular 1'2"+ 3'0"+ 1'2"

64-3/4" x 19-3/8" Segment 1'0"+ 3'0"+ 1'0"

68-3/4" x 20-1/2" Segment 1'2"+ 3'0"+ 1'2"


64-3/4" x 17-1/4" Eliptical 1'0"+ 3'0"+ 1'0"

68-3/4" x 19-1/4" Eliptical 1'2"+ 3'0"+ 1'2"

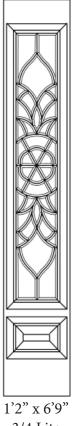
64-3/4" x 31-1/2" Half Round 1'0"+ 3'0"+ 1'0"

68-3/4" x 33-1/2" Half Round 1'2"+ 3'0"+ 1'2"

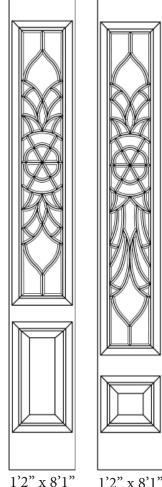
Princeton Sidelites and Transoms



1'2" x 6'9" Full Lite Sidelight

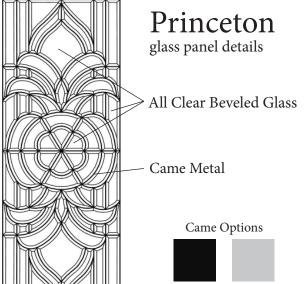


3/4 Lite Sidelight



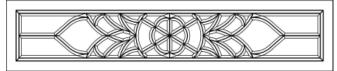
2/3 Lite Sidelight



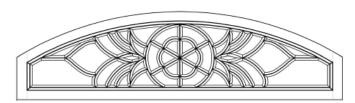


Patina

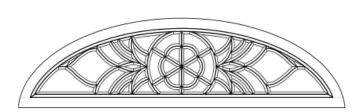
Zinc



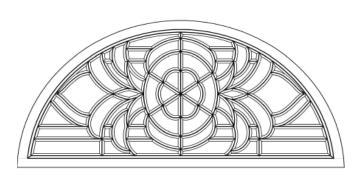
Rectangular Transom & Sash



Segment Transom & Sash



Eliptical Transom & Sash



Half Round Transom & Sash

Sidelites are available from stock in two widths:

14" Width with raised moulding

12" Width without raised moulding

Transoms are available from stock in several widths, measured from outside jamb to outside jamb:

68-3/4" x 15-3/4" Rectangular 1'2"+ 3'0"+ 1'2"

64-3/4" x 19-3/8" Segment 1'0"+ 3'0"+ 1'0"


68-3/4" x 20-1/2" Segment 1'2"+ 3'0"+ 1'2"

64-3/4" x 17-1/4" Eliptical 1'0"+ 3'0"+ 1'0"

68-3/4" x 19-1/4" Eliptical 1'2"+ 3'0"+ 1'2"

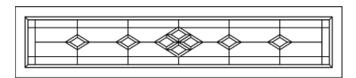
64-3/4" x 31-1/2" Half Round 1'0"+ 3'0"+ 1'0" 68-3/4" x 33-1/2" Half Round 1'2"+ 3'0"+ 1'2"

Sabine Sidelites and Transoms

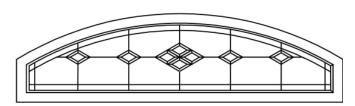


1'2" x 6'9" Full Lite Sidelight

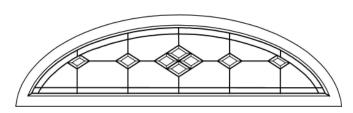
1'2" x 6'9" 1/2 Lite Sidelight



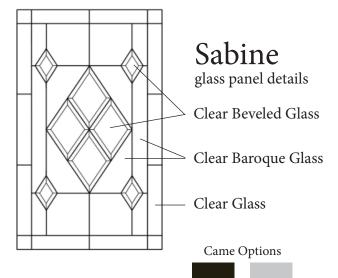
Rectangular Transom & Sash



Segment Transom & Sash



Eliptical Transom & Sash



Zinc

Patina

Sidelites are available from stock in two widths:

14" Width with raised moulding

12" Width without raised moulding

Transoms are available from stock in several widths, measured from outside jamb to outside jamb:


68-3/4" x 15-3/4" Rectangular 1'2"+ 3'0"+ 1'2" 64-3/4" x 19-3/8" Segment 1'0"+ 3'0"+ 1'0"

68-3/4" x 20-1/2" Segment 1'2"+ 3'0"+ 1'2"

64-3/4" x 17-1/4" Eliptical 1'0"+ 3'0"+ 1'0"

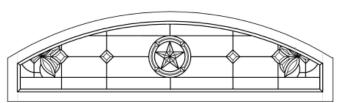
68-3/4" x 19-1/4" Eliptical 1'2"+ 3'0"+ 1'2"

San Jacinto Sidelites and Transoms

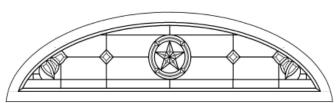




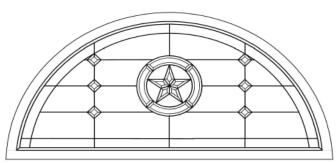
Rectangular Transom & Sash



Segment Transom & Sash



Eliptical Transom & Sash



Half Round Transom & Sash

Sidelites are available from stock in two widths: 14" Width with raised moulding 12" Width without raised moulding

measured from outside jamb to outside jamb:

Transoms are available from stock in several widths,

San Jacinto

3/4 Lite

Sidelight

glass panel details

2/3 Lite

Sidelight

Clear Beveled Glass

Came Metal

Gluechip Glass

Came Options



Patina Zinc

68-3/4" x 15-3/4" Rectangular 1'2"+ 3'0"+ 1'2"

64-3/4" x 19-3/8" Segment 1'0"+ 3'0"+ 1'0"

68-3/4" x 20-1/2" Segment 1'2"+ 3'0"+ 1'2"

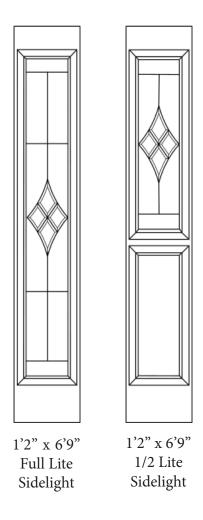
64-3/4" x 17-1/4" Eliptical 1'0"+ 3'0"+ 1'0"

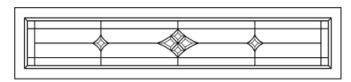
68-3/4" x 19-1/4" Eliptical 1'2"+ 3'0"+ 1'2"

64-3/4" x 31-1/2" Half Round 1'0"+ 3'0"+ 1'0"

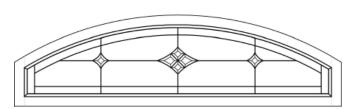
68-3/4" x 33-1/2" Half Round 1'2"+ 3'0"+ 1'2"

San Saba Sidelites and Transoms

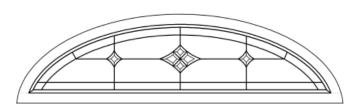




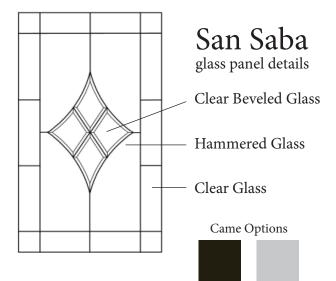
Rectangular Transom & Sash



Segment Transom & Sash



Eliptical Transom & Sash



Patina

Zinc

Sidelites are available from stock in two widths:

14" Width with raised moulding

14 Width with faised moditing

12" Width without raised moulding Transoms are available from stock in several widths, measured from outside jamb to outside jamb:

68-3/4" x 15-3/4" Rectangular 1'2"+ 3'0"+ 1'2"

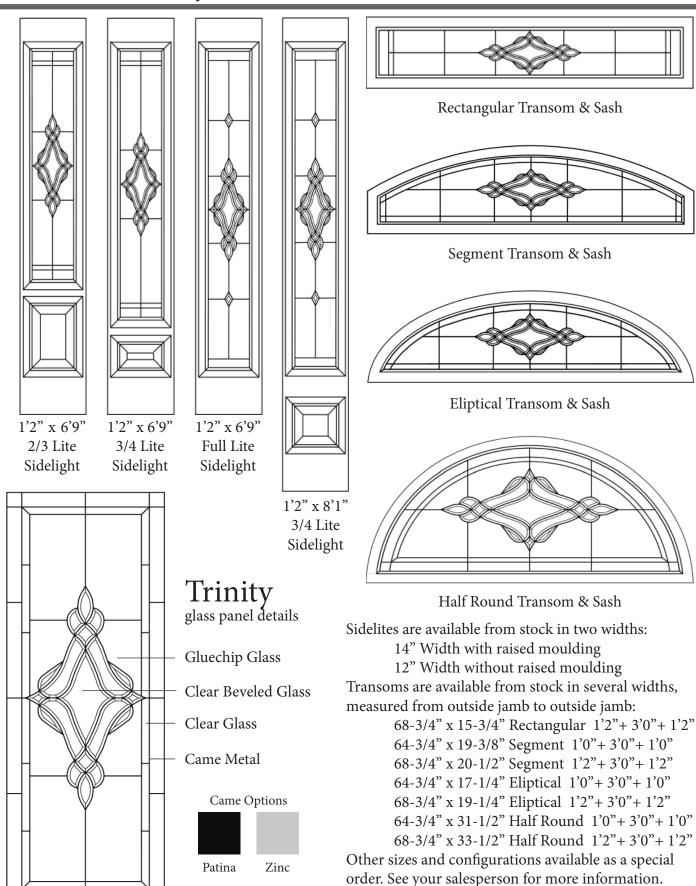
64-3/4" x 19-3/8" Segment 1'0"+ 3'0"+ 1'0"

68-3/4" x 20-1/2" Segment 1'2"+ 3'0"+ 1'2"

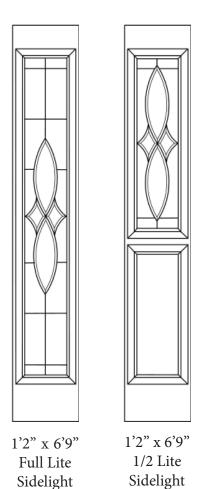
64-3/4" x 17-1/4" Eliptical 1'0"+ 3'0"+ 1'0"

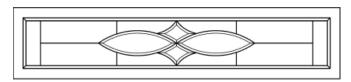
68-3/4" x 19-1/4" Eliptical 1'2"+ 3'0"+ 1'2"

Trinity Sidelites and Transoms

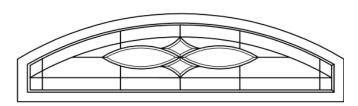


Wichita Sidelites and Transoms

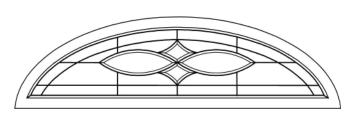




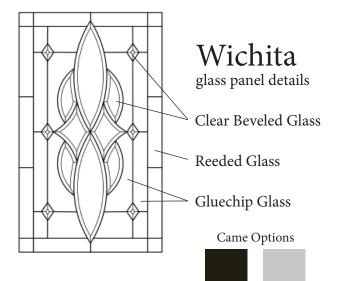
Rectangular Transom & Sash



Segment Transom & Sash



Eliptical Transom & Sash



Patina

Zinc

Sidelites are available from stock in two widths:

14" Width with raised moulding

12" Width without raised moulding

Transoms are available from stock in several widths, measured from outside jamb to outside jamb:

68-3/4" x 15-3/4" Rectangular 1'2"+ 3'0"+ 1'2"

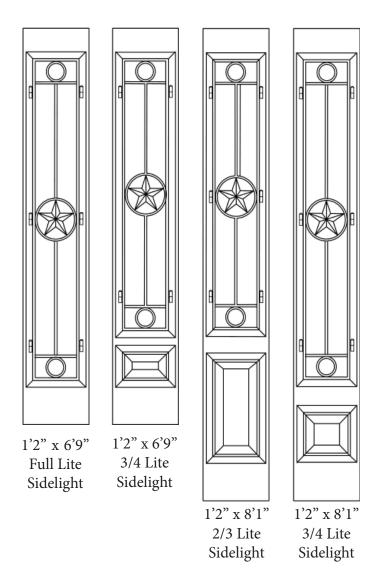
64-3/4" x 19-3/8" Segment 1'0"+ 3'0"+ 1'0"

68-3/4" x 20-1/2" Segment 1'2"+ 3'0"+ 1'2"

64-3/4" x 17-1/4" Eliptical 1'0"+ 3'0"+ 1'0"

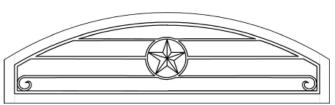
68-3/4" x 19-1/4" Eliptical 1'2"+ 3'0"+ 1'2"

Avignon Sidelites and Transoms

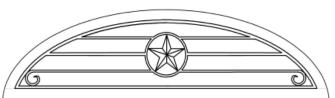




Rectangular Transom & Sash



Segment Transom & Sash




Eliptical Transom & Sash

Sidelites are available from stock in a 14" width with raised moulding

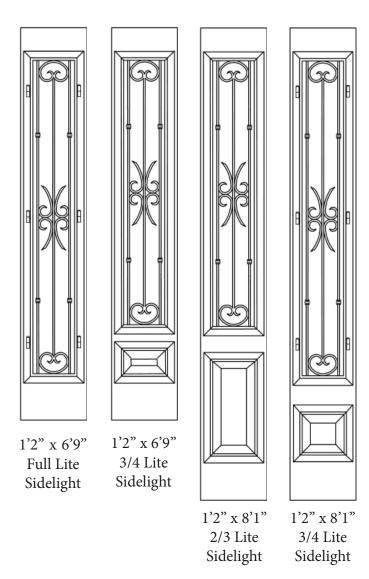
Transoms are made to order and measured from outside jamb to outside jamb:


68-3/4" x 15-3/4" Rectangular 1'2"+ 3'0"+ 1'2" 68-3/4" x 20-1/2" Segment 1'2"+ 3'0"+ 1'2" 68-3/4" x 19-1/4" Eliptical 1'2"+ 3'0"+ 1'2" 68-3/4" x 33-1/2" Half Round 1'2"+ 3'0"+ 1'2"



Half Round Transom & Sash

Balfour Sidelites and Transoms





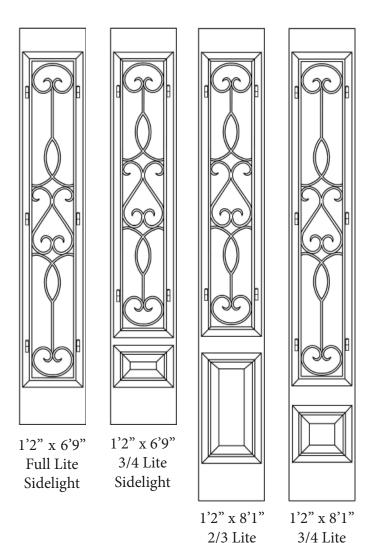
Rectangular Transom & Sash


Balfour Iron Grilles are made to order for Sidelites and transoms. Sidelites are available in a 14" width with raised moulding.

Transoms are made to order and measured from outside jamb to outside jamb:

68-3/4" x 15-3/4" Rectangular 1'2"+ 3'0"+ 1'2"

Barcelona Sidelites and Transoms





Rectangular Transom & Sash



Segment Transom & Sash



Eliptical Transom & Sash



Half Round Transom & Sash

Barcelona Iron Grilles are made to order for Sidelites and transoms. Sidelites are available in a 14" width with raised moulding

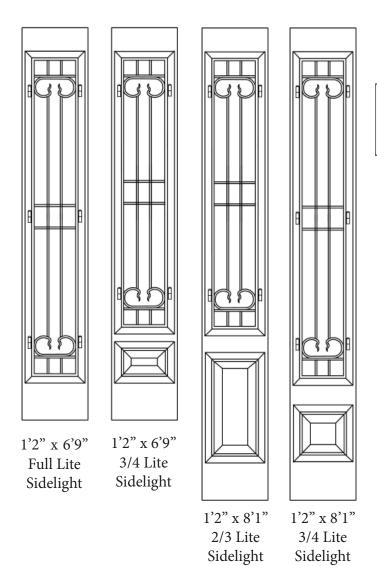
Transoms are measured from outside jamb to outside jamb:

68-3/4" x 15-3/4" Rectangular 1'2"+ 3'0"+ 1'2" 68-3/4" x 20-1/2" Segment 1'2"+ 3'0"+ 1'2" 68-3/4" x 19-1/4" Eliptical 1'2"+ 3'0"+ 1'2" 68-3/4" x 33-1/2" Half Round 1'2"+ 3'0"+ 1'2"

Sidelight

Sidelight

Berkley Sidelites and Transoms






Rectangular Transom & Sash

Berkley Iron Grilles are made to order for Sidelites and transoms. Sidelites are available in a 14" width with raised moulding

Transoms are made to order and measured from outside jamb to outside jamb:

68-3/4" x 15-3/4" Rectangular 1'2"+ 3'0"+ 1'2"

Cordoba Sidelites and Transoms



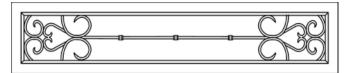






1'2" x 8'1" 2/3 Lite Sidelight






Rectangular Transom & Sash



Segment Transom & Sash



Eliptical Transom & Sash




Half Round Transom & Sash

Sidelites are available from stock in a 14" width with raised moulding

Transoms are made to order and measured from outside jamb to outside jamb:


> 68-3/4" x 15-3/4" Rectangular 1'2"+ 3'0"+ 1'2" 68-3/4" x 20-1/2" Segment 1'2"+ 3'0"+ 1'2" 68-3/4" x 19-1/4" Eliptical 1'2"+ 3'0"+ 1'2" 68-3/4" x 33-1/2" Half Round 1'2"+ 3'0"+ 1'2"

Hammond Sidelites and Transoms






Rectangular Transom & Sash



Segment Transom & Sash



Eliptical Transom & Sash

Hammond Iron Grilles are made to order for Sidelites and transoms. Sidelites are available in a 14" width with raised moulding

Transoms are measured from outside jamb to outside jamb:


68-3/4" x 15-3/4" Rectangular 1'2"+ 3'0"+ 1'2" 68-3/4" x 20-1/2" Segment 1'2"+ 3'0"+ 1'2" 68-3/4" x 19-1/4" Eliptical 1'2"+ 3'0"+ 1'2" 68-3/4" x 33-1/2" Half Round 1'2"+ 3'0"+ 1'2"

2/3 Lite

Sidelight

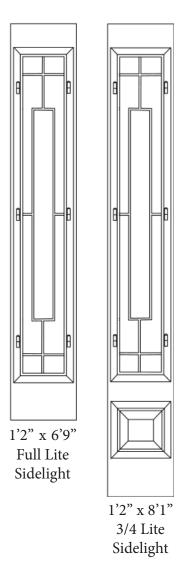
3/4 Lite

Sidelight



Half Round Transom & Sash

Saltillo Sidelites and Transoms





Rectangular Transom & Sash

Sidelites are available from stock in a 14" Width with raised moulding


Transoms are made to order and measured from outside jamb to outside jamb:

68-3/4" x 15-3/4" Rectangular 1'2"+ 3'0"+ 1'2" 68-3/4" x 20-1/2" Segment 1'2"+ 3'0"+ 1'2" 68-3/4" x 19-1/4" Eliptical 1'2"+ 3'0"+ 1'2" 68-3/4" x 33-1/2" Half Round 1'2"+ 3'0"+ 1'2"

Santiago Sidelites and Transoms



1'2" x 6'9" Full Lite Sidelight



3/4 Lite Sidelight



1'2" x 8'1" 2/3 Lite Sidelight



3/4 Lite Sidelight



Rectangular Transom & Sash



Segment Transom & Sash



Eliptical Transom & Sash


Sidelites are available from stock in a 14" width with raised moulding.


Transoms are made to order and measured from outside jamb to outside jamb:

> 68-3/4" x 15-3/4" Rectangular 1'2"+ 3'0"+ 1'2" 68-3/4" x 20-1/2" Segment 1'2"+ 3'0"+ 1'2" 68-3/4" x 19-1/4" Eliptical 1'2"+ 3'0"+ 1'2" 68-3/4" x 33-1/2" Half Round 1'2"+ 3'0"+ 1'2"

Half Round Transom & Sash

Sienna Sidelites and Transoms





Rectangular Transom & Sash



Segment Transom & Sash



Eliptical Transom & Sash

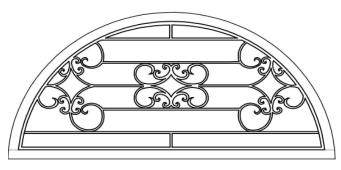
Sidelites are available from stock in a 14" width with raised moulding.

Transoms are made to order and measured from outside jamb to outside jamb:

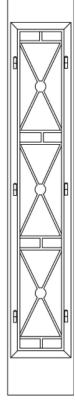
68-3/4" x 15-3/4" Rectangular 1'2"+ 3'0"+ 1'2" 68-3/4" x 20-1/2" Segment 1'2"+ 3'0"+ 1'2" 68-3/4" x 19-1/4" Eliptical 1'2"+ 3'0"+ 1'2" 68-3/4" x 33-1/2" Half Round 1'2"+ 3'0"+ 1'2"

Sidelight

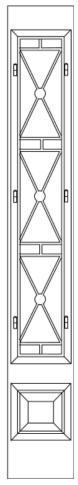
Sidelight



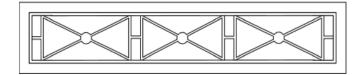
Half Round Transom & Sash



1'2" x 6'9" Full Lite Sidelight



1'2" x 8'1" 3/4 Lite Sidelight




Rectangular Transom & Sash

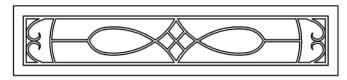
Southampton Iron Grilles are made to order for **Sidelites and transoms.** Sidelites are available in a 14" width with raised moulding.

Transoms are made to order and measured from outside jamb to outside jamb:

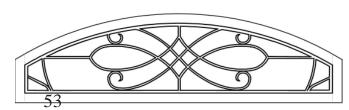
68-3/4" x 15-3/4" Rectangular 1'2"+ 3'0"+ 1'2"

Whitney Sidelites and Transoms

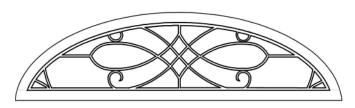




Rectangular Transom & Sash



Segment Transom & Sash



Eliptical Transom & Sash

Sidelites are available from stock in a 14" width with raised moulding.

Transoms are made to order and measured from outside jamb to outside jamb:

68-3/4" x 15-3/4" Rectangular 1'2"+ 3'0"+ 1'2" 68-3/4" x 20-1/2" Segment 1'2"+ 3'0"+ 1'2"

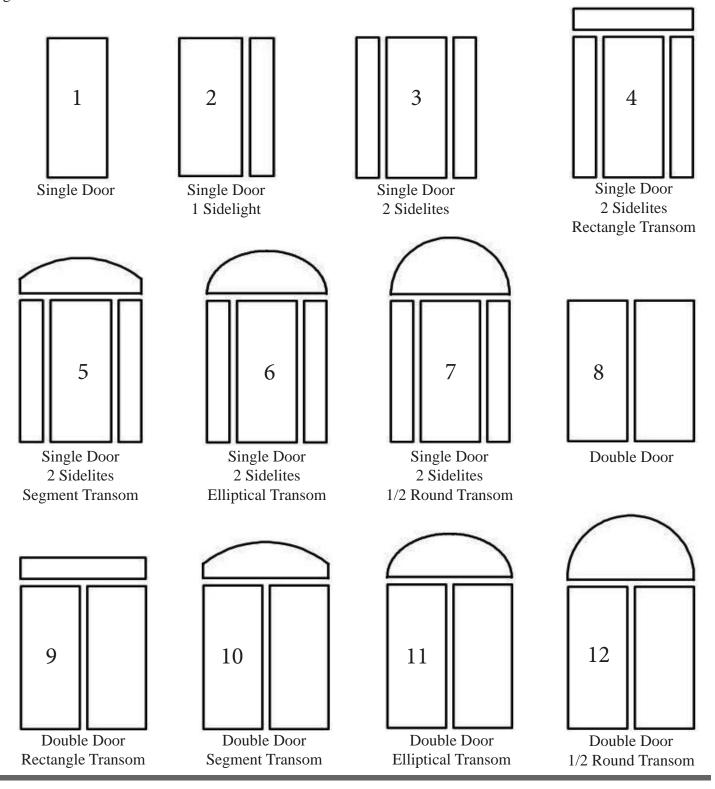
68-3/4" x 19-1/4" Eliptical 1'2"+ 3'0"+ 1'2"

68-3/4" x 33-1/2" Half Round 1'2"+ 3'0"+ 1'2"

Half Round Transom & Sash

Door Unit Configurations

Prehung or prepackaged jamb systems are available in the 12 standard configurations shown below. Door systems can be prehung and shipped as a complete unit or prehung and shipped knocked-down for you to assemble. Stock jamb widths are from 4-9/16" to 6-9/16". Component jamb materials are available individually. In addition to the 12 standard configurations shown, custom sizes and configurations are available and quoted upon request. Door systems include an adjustable aluminum sill, door sweep and butt hinges. Double door systems include a T-Astragal and Flush Bolts. All hardware items are available in mill & bronze finishes.



HOELSCHER

WEATHERSTRIP MANUFACTURING CO., INC.

10111 Houston Oaks Drive, Houston, Texas 77064 * Phone 713-869-6466 * Fax 713-869-6469 * Door Fax 713-861-2909

Wood Entry Door Collection Warranty

Hoelscher Weatherstrip Mfg. Co., Inc. offers a limited warranty for one (1) year on all wood doors from the original date of installation of the door. This warranty assures that each such door, for this period, is of good material and workmanship, and free from defects rendering the door unserviceable or unfit for the ordinary, recommended use. This warranty shall be void if the door has not been stored, installed, and maintained in a good workable manner. If the door is installed unfinished, the warranty is void unless the door is sealed within a 72 (seventy two hour) period. During this period, if the door is exposed to rain or any water infiltration, the warranty shall be void.

Conditions not Considered Defects Covered by the Hoelscher Warranty

The following conditions are not considered defects which are covered under the Hoelscher warranty: warp (as defined and within the limits prescribed below); bow or misalignment of the frame or jamb in which the door is hung; variation or unsatisfactory results in the surface checking of the wood; damage resulting from the causes beyond the control of Hoelscher (within the limits prescribed below); defects from failure to perform normal home owner maintenance or from attempts by non-Hoelscher workmen to repair the door; surface checks on the door that are less than 1/32" in width or less that 2" in length; panel movement or shrinkage of 3/16" or less (temperature, humidity, and direct sunlight may cause the wood panels on your door to shrink slightly, leaving an unstained line in the panel. This movement is normal and the door's construction is designed to allow this movement.); damage caused by the installation of a storm door; leakage in the speakeasy opening in doors with such a feature (with or without decorative iron grille); reducing the height of the door by removing more than one (1") inch from the bottom rail and/or one-half (1/2") inch from the top rail of the door; reducing the width of the door by removing more than onehalf (1/2") inch from the stiles at either side. Warp, as mentioned above, is defined as any distortion in the door itself, and does not refer to the frame or jamb in which it is hung. However, the term, "warp" shall not include the related terms of "bow", "cup", or "twist." To be considered warped for the purposes of the warranty; the distortion would have to exceed 1/4" on a 6'8" tall door and 1/2" on an 8'0" tall door. Doors wider than 36 inches or taller than 8 feet are not warranted against warp. If the claimed nonconformity is warp, Hoelscher may defer repairing or replacing the product for up to twelve (12) months from the date of the claim of the date when the products was installed, as it is not uncommon for temporary warp conditions to occur as the door adjusts to local humidity and temperature. The aforementioned damages caused by forces beyond Hoelscher's control include, but are not limited to, damage caused by misuse, abuse, accident, mishandling, fire, flood, earthquake, storm, tornado, or other acts of nature. In addition to the above, the Hoelscher warranty does not cover any damages including fading of finish, discoloration, rust or flaking resulting from exposure due to installation without sufficient roof overhang protection, which causes the door to be exposed to an unusual amount of sunlight and /or precipitation. Minimum roof overhang is one in which the roof overhang projects out a distance from the structure no less than one-half (1/2) of the elevation between the bottom of the door and the base of the overhang's highest point above the entryway.

Prefinished Doors

Hoelscher Weatherstrip Mfg. Co. offers a twelve (12) month warranty on all of our prefinished doors. The warranty period begins on the original date of purchase.

Glass Panels

Hoelscher Weatherstrip Mfg. Co. does not warrant any product against glass breakage or glass damage for any reason.

"IG" Insulated Glass Panels

Your insulated glass panel is warranted for a period of two (2) years from the original date of installation. It is warranted against any material obstruction of vision through the unit due to accumulation of dust, moisture, or film on the internal surfaces caused by the failure of the unit's edge seal due to defects in material or workmanship under normal conditions. This warranty shall be void if; the unit is installed in high moisture environments (such as greenhouses or swimming pool enclosures) or film, shades, blinds, or any foreign materials, are used on or near the surface of the unit.

Claim Procedures and Limit on Remedies

All warranty claims must be presented within the warranty period for the specific product as outlined above. Hoelscher will not honor warranty claims made prior to payment in full for the warranted product. Upon validation by Hoelscher of any warranty claim, Hoelscher will at its option: 1) Repair the product and return it FOB our Houston, Texas facility, freight collect: 2) furnish a comparable replacement product (or if the product is no longer produced, a replacement which, in the sole opinion of Hoelscher, constitutes a comparable replacement) FOB our Houston, Texas facility, freight collect: 3) Refund the purchase price paid by the original purchaser of the product by Hoelscher. Hoelscher Weatherstrip Mfg. Co., Inc. reserves the right to inspect, in the field or on our premises, any product which is alleged to be defective, and must be given a thirty (30) day opportunity to have any door which is subject of a warranty claim field inspected by a company or field representative of Hoelscher.



Hoelscher Weatherstrip Manufacturing Co., Inc. 10111 Houston Oaks Drive, Houston, Texas,77064

Phone: 713-869-6466 Fax: 713-869-6469

Web: www.hoelscherweatherstrip.com